




661 Chapin Lane
Estes Park, CO 80517




 Single Family

 1200 SQFT

 2 Beds

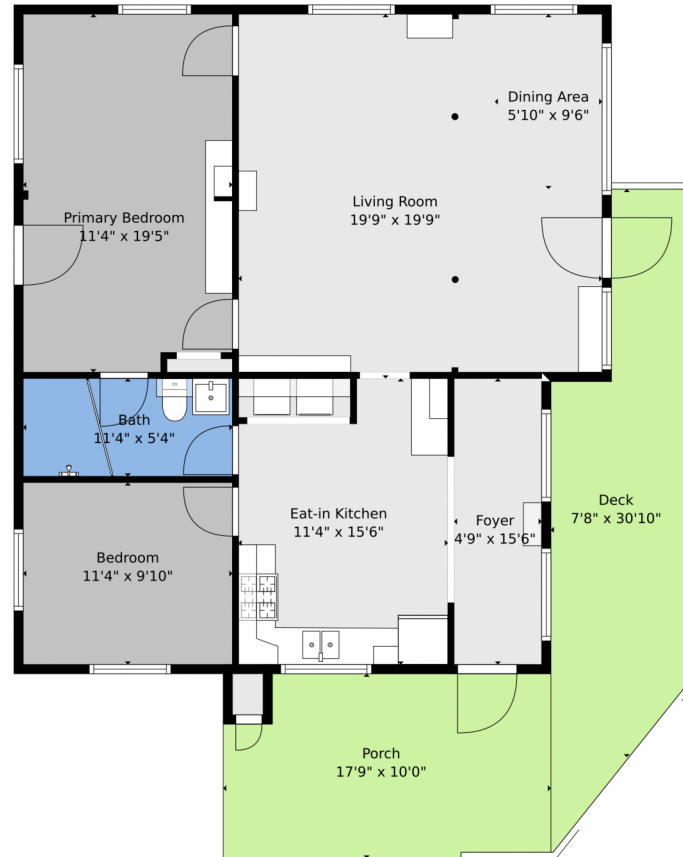
 1 Baths

 1 Car



Brad Inhulsen
970-584-4144
brad@yournocorealtor.com





TOTAL: 1056 sq. ft
FLOOR 1: 1056 sq. ft
EXCLUDED AREAS: PORCH: 169 sq. ft, DECK: 204 sq. ft, UNDEFINED: 4 sq. ft
Floor Plan Created By V1photos.com, Measurements Deamed Highly Reliable But Not Guaranteed.



Disclaimer: Sizes and Dimensions are Approximate, Actual May Vary.



Brad Inhulsen
970-584-4144
brad@yournocorealtor.com

